





### The development of floors and flooring materials within the broad range of commercial developments has been very pronounced over the past decade.

Not only have floors become more exotic in both design and material selection but, equally, we all expect to see the floor maintained to an exceptionally high standard, literally sparkling cleaning, in high profile locations; super clean in the workplace and public space... just as we would expect in our own living space.

### Contents

Hurricane NuSpeed TwinTec Mains / Cable TwinTec Battery TwinTec Ride-on

# hermoplastic The Right Equipment For The Right Job Will Provide The Right Results.

| 4-7   | TwinTec Vario    | 24-27 |
|-------|------------------|-------|
| 8-9   | NuTab            | 28-29 |
| 10-13 | Brushes and Pads | 30-31 |
| 14-21 | Accessories      | 32-33 |
| 22-23 |                  |       |



# Hurricane The 1000W Size

### The single disc floor machine is the heart of all hard floor cleaning and maintenance.

The Hurricane motor concept is designed to keep its "Cool" under continuous and arduous operation whilst its seamless power transmission to the floor is via our longlife, oil filled, low load planetary gearbox. THE HFM1015 150rpm machine is equipped with the 1000W Hurricane motor providing a lighter weight and economical solution.

- Planetary Gearbox Longlife, oil filled, low load planetary gearbox.
- Hi-Cool Motor Heavy duty, long life motor.
- **ATC** (Automatic Torque Control) Monitoring and balancing power input throughout the cleaning cycle.
- Fully Adjustable Handle For the perfect working position.

NuLoc2 Pad Drive System option

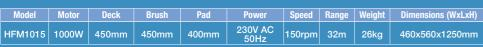
Large solution tank optior

All Hurricane models incorporate our ATC, Automatic Torque Control, monitoring and balancing operational power input throughout the cleaning cycle.





Optional Hi-Dust motor filt



4 (See page 36 for full accessories) Images may include optional accessories for illustration purpose

# Hurricane The 1500W Size

### The HFM1500 series is available in a choice of 4 different speeds, 150rpm, 230rpm, 300rpm and extra Hi-speed 450rpm.

All models are fitted as standard with our generous oversize Hurricane 1500W drive motor allowing for higher speeds and the use of added weight as required.

The longlife, low load, oil filled planetary gearbox ensures seamless power transmission to the floor ensuring excellent results.

With the range of speeds available machines can be selected to cover the whole range of floor care maintenance be it scrubbing, polishing, buffing, burnishing or spray cleaning.

- Planetary Gearbox Longlife, oil filled, low load planetary gearbox.
- NuLoc2 Systems Optional pad interchange systems, quick, simple and secure.
- Hi-Cool Motor 1500W motor allowing for higher speeds and the use of added weight as required. Available in a choice of 4 speeds 150rpm, 230rpm, 300rpm, 450rpm.
- **ATC** (Automatic Torque Control) Monitoring and balancing power input throughout the cleaning cycle.
- Fully Adjustable Handle Adjustable for the perfect position.

 Accessories A range of accessories available to cover wet applications, carpet shampooing, vacuum polishing and floor sanding.



HFM1515

1500W 450mn HFM1530 HFM1545

onal 10kg additional weigh





Optional spray clean system

| Brush | Pad   | Power           | Speed  | Vacuum | Range | Weight | Dimensions (WxLxH) |  |
|-------|-------|-----------------|--------|--------|-------|--------|--------------------|--|
|       |       |                 | 150rpm |        | 32m   |        |                    |  |
| 450   | 400   | 230V AC<br>50Hz | 230rpm |        |       | 32kg   | 460x560x1250mm     |  |
| 450mm | 400mm |                 | 300rpm |        |       |        |                    |  |
|       |       |                 | 450rpm |        |       |        |                    |  |

# Humicane The Two Speed

### There are more and more applications where the floor machine must fulfil two functions literally at the "Flick of a Switch".

The HFT model is fitted with the Hurricane dual performance motor rated at 1000W / 1250W providing optimised power options at the two different operating speeds. For scrubbing you want 150rpm but for polishing 300rpm giving quicker and better results. This is very much the case in hospitals, care homes, hotels, schools, etc. where the needs vary quite substantially each day and two separate machines are not always practical or available.



- Planetary Gearbox Longlife, oil filled, low load planetary gearbox.
- Dual Speed

Dual speed motor giving speeds of 150rpm for scrubbing and 300rpm for polishing.

 ATC (Automatic Torque Control) Monitoring and balancing power input throughout the cleaning cycle.

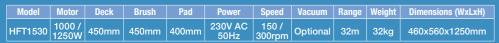
Accessories A range of accessories available to cover wet applications, carpet shampooing, vacuum polishing and floor sanding.



Adiustable handle

Optional 10kg additional weight (150rpm

HFT1530





# Humicane NUShine The High Speed Burnisher

### Great styling, easy control and powerful. Designed to allow for effortless performance at higher burnishing speeds. When size and weight are a factor the HNS offers the ideal balance.

A compact yet powerful machine with supreme manoeuvrability. If you want stunning results combined with effortless performance then this is the machine for you. The NuShine has complete directional control which means a consistently high standard of finish.

- Powerful Hi-Cool 1500W Motor Heavy duty, longlife motor.
- Automatic Torque Control Monitoring power and balance.
- Fully Adjustable **Operator Handle** Easy to use and fully adjustable operator handle.
- Effortless All direction control with superb manoeuvrability.
- Brush Pressure Monitor Allowing you to be in control of the surface finish achieving optimum results with superior handling.



Simple load adjustment





Hurricane Hi-Cool heavy duty

LCD power / overload indicato

v in any direction

1500rpm 32m

mante

35kg

560x740x1260mm

# **NuSpeed** The Super Compact Size

### The LoLine will put truly usable power, convenience and efficiency in the hands of the operator, giving superb results.

The LoLine rotary has been designed specifically to meet the demand and raise the handling and performance levels to an exceptional user friendly standard.

Our LoLine NLL332 can claim performance characteristics equal to that of bigger, more industrial machines, yet with an ease and speed of operation that will immediately endear it to any user.

A full range of 33cm (13") brushes and pad drives allows the machine to be used for all of the primary floor care functions.




Solution tank option



• **Pads and Brushes** Full range of 33cm (13") brushes and pad drives for all primary floor care functions.

- Easy Storage Only 18kg in weight, compact size and folding design means easy and convenient to move and store.
- 200rpm 200rpm means versatility but equals performance of bigger more industrial machines.



8 Images may include optional accessories for illustration purposes.



# **NuSpeed** The Full Size

# The NuSpeed range of professional FloorCare machines has been specifically designed to provide optimum results whatever the application.

All NuSpeed NR models within the range are equipped with our performance enhancing ATC (Automatic Torque Control) feature. This is a unique system that monitors operation and boosts torque as required to provide consistent performance under varying load conditions.

- ATC (Automatic Torque Control) Monitoring and balancing power input throughout the cleaning cycle.
- Xtra Weight Unique NuSpeed design means an increase in operating weight of 40kg can be achieved within the standard specification.
- Easy Storage Compact size and folding handle means easy and convenient to move and store.



Planetary gearb

NR1500S 1500W 450mm

 
 Model
 Motor
 Deck
 Brush
 Pad
 Power
 Speed
 Vacuum
 Range
 Weight
 Dimensions (WxLxH)

 NLL332
 400W
 330mm
 330mm
 230VAC 50/60Hz
 200rpm
 32m
 18kg
 450x580x1185mm



| Brush | Pad   | Power              | Speed  | Vacuum   | Range | Weight | Dimensions (WxLxH) |
|-------|-------|--------------------|--------|----------|-------|--------|--------------------|
| 450mm | 400mm | 230V AC<br>50/60Hz | 150rpm | Optional | 32m   | 40kg   | 460x580x1250mm     |

# **TwinTec** The Cylinder Machine

### Designed to be compact, easy to operate and exceptionally manoeuvrable when in use, whilst the oversized transit wheels allow easy movement to and from any specific locations.

The cylinder power brush ensures deep cleaning performance, whilst the twin water pick-up nozzles allow multi-directional operation which is vitally important when cleaning narrow walkways often found in shops and food stores. You can walk in forwards and reverse out without turning and without loss of scrubbing and drying performance.



ns (Wyl yH TT1535G 400W 1000W 220-240V 1000rpm 42m 350mm 15L 38kg 480x750x740m



Overfill cut-off system

- Compact Yet exceptionally manoeuvrable.
- Multi-directional Twin water pick-up nozzles for all round cleaning.
- Cylinder Power Brush Ensures deep cleaning.
- Swing Steering Provides easy directional control.
- Transit Wheels Oversized transit wheels allow easy movement to and from any location.
- Simple Control Easy to use operator controls.



Adjustable water flow



# TwinTec The Compact Single Disc

The TwinTec 1840 cable machine has been designed to address the question of size being exceptionally compact, yet with performance equal to bigger machines.

The compact design really does allow this machine to clean and better.

Although designed for small and congested areas the TT1840G with our cable roll, "the cable reel that rolls", extending the cable

The style and proportion of the polyform water tanks allow for the machine to adopt a convenient tilt position with only handed brush or pad changing.



- Convenient Fold flat design for easy transport from site to site.
- Rugged Construction Tough all steel chassis design.
- Fully Adjustable Handle For the perfect working position.
- Low Noise Quieter, unobtrusive design means true versatility.
- Easy Change Easy one handed brush or pad changing.



| Model   | Brush<br>Motor | Vac<br>Motor | Power            | Brush<br>Speed | Range | Pad / Brush<br>Width | Capacity | Weight | Dimensions (WxLxH) |
|---------|----------------|--------------|------------------|----------------|-------|----------------------|----------|--------|--------------------|
| TT1840G | 400W           | 300W         | 220-240V<br>50Hz | 150rpm         | 42m   | 360 / 400mm          | 18L      | 40kg   | 520x880x1132mm     |



Simple controls



# TwinTec A Range of Two

The TwinTec mains cable range has masterful performance moving under its own brush power with amazing speed and purpose. Available with 45 or 55cm scrub width.

When selecting a scrubber dryer machine, the area that needs to be cleaned and the time

account the obstructions that must be navigated during the daily cleaning cycle.

- TwinFlo Vacuum Motor
- Structofoam Tilting Brush Deck Making brush changes quick and simple
- Planetary Gearbox Longlife, oil filled, low load gearbox.
- Simple Control
- Polyform Tanks
- Flexifill System Easy filling and emptying system.
- Structofoam Chassis Incredibly tough and chemical resistant Structofoam moulded chassis.





Fully adjustable handle

Simple controls

TT4055G

| Model   | Brush<br>Motor | Vac<br>Motor | Power    | Brush<br>Speed | Range | Pad / Brush<br>Width | Capacity | Weight | Dimensions (WxLxH) |
|---------|----------------|--------------|----------|----------------|-------|----------------------|----------|--------|--------------------|
| TT4045G |                | 400014       | 220-240V | 450            | 40    | 400 / 450mm          | 401      | 67kg   | 470x890x1100mm     |
| TT4055G | 1500W          | 1200W        | 50Hz     | 150rpm         | 42m   | 500 / 550mm          | 40L      | 68kg   | 560x935x1100mm     |



Numeric

Full moulded chassis and non-marking wheels

# TwinTec Big & Bold

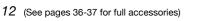
### The TT6650G cable machine is a genuine workhorse providing a truly cost effective answer to big area low cost floor maintenance.

First and foremost the user will find the TT6650G as easy to use as our smaller machines with the control and operation systems to exactly the same specification, it handles like a dream. Big capacity polyform tanks provide a full 60 litre capacity to match the exceptionally stable 65cm single brush scrubbing head, complemented by an oversized, floating aluminium floor tool.



Tilting deck for easy brush change and storage

NUMERIO



- Polyform Tanks
- Structofoam Tilting Brush Deck Making brush changes quick and simple.
- Fully Adjustable Handle For the perfect working position.
- TwinFlo Vacuum Motor
- Stainless Chassis Strong stainless steel chassis.





or easy brush / pac



| Power            | Brush<br>Speed | Range | Pad / Brush<br>Width | Capacity | Weight | Dimensions (WxLxH) |
|------------------|----------------|-------|----------------------|----------|--------|--------------------|
| 220-240V<br>50Hz | 150rpm         | 42m   | 600 / 650mm          | 60L      | 87.6kg | 970x1260x1230mm    |

# TwinTec Battery Compact

The TwinTec 1840 machine has been designed to address the question of size being exceptionally compact, yet with performance equal to bigger machines.

The compact design really does allow this machine to clean in areas normally cleaned by hand, yet 30% to 40% faster and better.



Simple soft touch controls

Quick change gel battery pack



- Cable Free Total freedom of 24V battery operation.
- Water Feed System 360° water feed system for uniform liquid delivery to floor.
- Fully Adjustable Handle Flat to upright for perfect position.
- Parabolic Squeegee 270° rotating parabolic squeegee system.
- Quick Change Fast, single handed brush or pad changing.
- Hi / Lo Mode For quieter cleaning when needed.





# TwinTec Battery Gerrec Compact

Does 23 years of practice make a better scrubber dryer? Yes, the TTB345 is where it all started. It's been a leader for 23 years and today's new GelTec TGB3045 is a further advance and tomorrow's new classic.

The TGB3045 offers the best of both worlds with compact design and a full width cleaning capability.

- Easy to use controls Now with red touch user friendly controls.
- Gel Batteries Up to 2hr runtime, 10hr charge time.
- Battery and Hour Meter Simple clear hour / battery indicator.
- Fully Adjustable Handle Flat to upright for perfect position.
- Structofoam Chassis Incredibly tough and chemical resistant polyform moulded chassis.
- 30L Capacity Polyform Tank Heavy duty clean and dirty water tanks.
- 45cm Scrub Width Tilting deck for easy brush change.



Simple controls



Munaille

| Power             | Brush<br>Speed | Runtime      | Recharge<br>Time | Pad / Brush<br>Width | Capacity | Weight | Dimensions (WxLxH) |
|-------------------|----------------|--------------|------------------|----------------------|----------|--------|--------------------|
| 2x12V<br>4V 55Ah) | 100rpm         | up to<br>2hr | 10hr             | 400 /<br>450mm       | 30L      | 90kg   | 470x890x1100mm     |

# TwinTec Battery Setting the Standard

# With these machines every part is designed to combine the best in functionality and reliability.

The TGB4045 is the classic Numatic TwinTec 24V battery model. It started its life with 30 litre capacity, now raised to 40 litre, and is today the most popular model worldwide. The premium specification starts with a steel chassis, structofoam tilting brush deck, polyform tanks, fully sealed gel batteries, built in battery charger, heavy duty TwinFlo wet pick-up vacuum system and heavy duty geared brush drive.


The 4055 is one size up from the 4045 containing all the advanced TwinTec 24V features but with a 20% increased cleaning path.

The 4055T (traction) offers effortless cleaning due to the powerful traction unit. A traction model is essential where inclines such as wheelchair ramps are present.



mple controls

- Fully Sealed Gel Batteries Maintenance free batteries to ensure the highest standard of operational life.
- Twinflo Vacuum Motor Provides exceptional wet pick-up.
- Structofoam Tilting Brush Deck Making brush and pad changing quick and easy.
- Easy Operation Simple on / off trigger control.
- **On-board Charging** Convenient and easy, just plug and go.






On-board charger



Floor tool lifting / lowering handle

TGB4045

Atmatte



| Model       | Brush<br>Motor | Vac<br>Motor |    |
|-------------|----------------|--------------|----|
| TGB4045     |                |              |    |
| TGB4055     | 300W           | 400W         | (2 |
| TGB4055T    |                |              |    |
| T= Traction | drive          |              |    |



| Power             | Brush<br>Speed | Runtime | Recharge<br>Time | Pad / Brush<br>Width | Capacity | Weight | Traction<br>Drive | Dimensions<br>(WxLxH) |
|-------------------|----------------|---------|------------------|----------------------|----------|--------|-------------------|-----------------------|
| 2x12V<br>V 100Ah) | 100rpm         | 2.25hr  | 8hr              | 400 /<br>450mm       | 40L      | 128kg  |                   | 470x1070<br>x1160mm   |
|                   |                |         |                  | 500 /<br>550mm       |          | 134kg  | -                 | 560x1115              |
|                   |                | 2.0hr   |                  | 500 /<br>550mm       |          | 140kg  | 250W              | x1160mm               |

# **TwinTec** Battery 50% More Capacity for bigger areas

Both models of TGB6055 have 60 litre capacity

and a 55cm (20") single brush scrubbing path, dual brush pressure selection, built in battery charging, easy fill and easy emptying facilities, with

> added traction power drive for the 6055T model which

> > would be essential if inclines or ramps

> > > are involved.

### Easy-to-use controls combined with professional cleaning.

The 55cm (20") size of TwinTec is becoming more and more popular and, in support of this, we have introduced two new models with 60 litre capacity, a 50% increase over the 40 litre models and available in both traction and non-traction specifications.



Plug-in charger syster



Simple to use control panel TGB6055 shown

- Key Ignition Switch
- Hours Meter
- Battery Level Indicator
- Vacuum On / Off
- Water flow On / Off



## ...50% More Capacity for bigger areas





- Simple Operator Controls 2 switches for vacuum and water.
- **On-board Charging** Convenient and easy, just plug and go.
- Gel Batteries Up to 2.25hr runtime, 8hr charge time.
- Flexifill System Easy filling and emptying with flexifill system.
- Battery and Hour Meter Simple clear hour / battery indicator.
- Traction Drive System Makes the cleaning of inclines safer and easier (TGB6055T).

T= Traction drive

# TwinTec Battery Twin Brush TGB8572

When a walk behind is better than a ride-on the 8572 is the perfect option. The powerful twin brush design provides a 72cm scrub width, tackling the biggest of areas with ease. An 85 litre capacity keeps you cleaning for longer.

> Ease of use and maintenance is at the heart of the design for the 8572. Simple, intuitive controls get you working quickly whilst the colour coding of components guide the operator through use. A flip hinge tank allows for quick and easy access to the GelTec maintenance free batteries.

- Twin Brush Design Powerful cleaning with wide-track design.
- Simple Operator Controls
- On-board Charging Convenient and easy, just plug and go.
- Gel Batteries Maintenance free.
- Flexifill System Easy filling and emptying with flexifill system.
- Battery and Hour Meter Simple clear hour / battery indicator.
- Traction Drive System Makes the cleaning of inclines safer and easier.









|         | Brush<br>Motor |      | Power                   | Brush<br>Speed | Runtime | Recharge<br>Time | Brush<br>Width | Pad<br>Width | Capacity |
|---------|----------------|------|-------------------------|----------------|---------|------------------|----------------|--------------|----------|
| TGB8572 | 600W           | 400W | 4x12V<br>(24V<br>200Ah) | 150rpm         | 5hr     | 8-10hr           | 2 x<br>370mm   | 2 x<br>360mm | 85L      |

TGB8572

# **Compact** Ride-00 8055

### Not too big, not too small, good capacity, simple controls, excellent performance and very competitive in terms of price.

In truth the CRO8055G is competitive with most walk behinds of the same size. So now you can sit rather than walk and by virtue of the exceptional manoeuvrability, substantial time will be saved on middle size applications.

The CRO8055G also introduces the logic of two machines in place of something much bigger or, to put it another way, Two for the Price of One with added versatility and convenience.

The CRO will go into places where bigger machines are not suitable and anything smaller is just too small.

### Compact Design Means easy cleaning in tight spaces.

- Anti-tip System Prevents the machine from tipping when cornering on full lock.
- On-board Charging Easy and convenient, just plug and go. Fully sealed low maintenance Gel batteries.
- Flexifill System Easy filling and emptying with the flexifill system.
- Easy Operator Control With fully adjustable speed control.

**Safety Features** Emergency stop button, removable power off key, horn button and built in hazard warning light are just a few of the safety features included.

**Easy Maintenance** Easy access to batteries and fuses for maintenance.






Heavy duty integral chassis (CRO8055G shown)

|            | Model                      | Brush<br>Motor | Vac<br>Motor |  |        | Battery Power Brush Speed Runtime Recharge Time Tract |  |      |           | Scrub<br>Width Capacity |     | Dimensions (WxLxH) |
|------------|----------------------------|----------------|--------------|--|--------|---|--|------|-----------|-------------------------|-----|--------------------|
| CRO<br>CRO | 8055G / 100<br>8055G / 120 | 1 x 600W       | 400W         | 2 x 12V (24V) = 100 Ah<br>2 x 12V (24V) = 120 Ah | 150rpm | 2hr<br>3hr  | 2 x 100 Ah = 10A - 8hr<br>2 x 120 Ah = 20A - 7hr | 400W | 6km/h max | 550mm                   | 80L | 805x1460x1160mm    |
| CI         | RO8072G                    | 1 x 600W       | 400W         | 2 x 12V (24V) = 120 Ah                           | 150rpm | 3hr   | 2 x 120 Ah = 20A - 7hr                           | 400W | 6km/h max | 720mm                   | 80L | 948x1460x1160mm    |

2 2


# **Compact** Ride-ON Twin Brush 8072







Charger port



22 (See pages 36-37 for full accessories)

CR08055G

# TwinTec Ride-On A Serious Workhorse

### A more user friendly ride-on scrubber dryer would be hard to find. Designed to provide long, simple and reliable service day in day out whatever the environment.

The TRO650G is based on the well established engineering of the Vario TTV678 model but simplified to provide a truly professional, cost effective workhorse. You can vary the water flow and the operating speed to suit a whole host of conditions from big areas lightly soiled to heavy duty scrubbing in more arduous conditions.



The TRO650G is blessed with a commanding operator driving position, front wheel traction drive, a magnificent turning circle and one pass performance that really will ensure you get the standard you want, exactly when you want it... and fast.



- Twin Brush 650 twin brush power head cleaning system.
- Easy Brush Access Easy side access to brushes for maintenance.
- Controlled Cleaning Fully adjustable water flow rate.
- **On-board Charging** Easy and convenient, just plug and go. Fully sealed low maintenance Gel batteries.
- Simple Operator Control Full dashboard control with soft touch Nutronic controls.
- Safety Features Emergency stop button, power off removable key, horn button and hazard warning light and built in reversing alarm are just a few of the many safety features included.
- Easy Maintenance Easy access to batteries and fuses for maintenance.



Full control dashboard

### A full 120 litre capacity with a fixed 650mm twin brush power head the TRO650G is ready to go.









TRO Aluminium / Polyurethane floor tool



TRO650G

Easy brush

| Model      | Brush Motor                         | Vac<br>Motor | Po            | wer                        |      |               | Traction<br>Drive | Drive Speed | Cleaning Speed |
|------------|-------------------------------------|--------------|---------------|----------------------------|------|---------------|-------------------|-------------|----------------|
| TRO650G    | 2 x 400W                            | 600W         | 4 x 12V (2    | 4 x 12V (24V) = 200Ah      |      | 8hr           | 600W              | 7km/h       | 3.5km/h        |
| Scrub Widt | Scrub Width Brush Speed Water Capac |              | ater Capacity | r Capacity Water Flow Rate |      | imbing Gradie | nt Weigh          | t Dimensi   | ons (WxLxH)    |
| 650mm      | 200rpi                              | n            | 120L          | 3, 2, 1, 0.5L              | /min | 11%           | 365k              | g 944x167   | 76x1425mm      |

24 (See pages 36-37 for full accessories)



Drive wheel protector

# **TwinTec** Vario Three Into One Does Go

A comfortable, driver friendly, 120 litre, front wheel drive machine with a fantastic turning radius, gets in and out of places other machines just won't go.

The TwinTec Vario "three in one" (3 in 1) design has proved itself to be almost the perfect balance between sound common sense engineering and innovative and truly functional technology.

Yes, one machine which can be set to 3 different working widths: 650, 750 and 850 and all at the flick of a simple selection lever. This doesn't even need tools - anybody can do it at any time. You want it wide - fine ... you want it narrow - 30 seconds is all that it takes.

### The Vario TTV678G, three brush widths in one system

The unique arrangement of 3 independent scrubbing heads which, by virtue of a simple adjustment mechanism, can provide a choice of scrubbing widths which, with the addition of a selection of brushes and pads, can provide customised performance on almost any surface application.

TTV678







## As unique today as when it started - patented technology

- Vario 3 in 1 Brush System Simple adjustment mechanism provides a choice of scrubbing widths suitable for almost any surface.
- Easy Dosing Pre-sets Correct chemical dosing for every task.
- Complete Cleaning Control
   Operator has full control of cleaning speed, brush speed, water flow and chemical dosing.
- Simple Operator Control Soft touch dashboard control system.
- Easy Maintenance Easy access to batteries and fuses for service purposes and brush change is simple with the swing out brush cover.
- On-board Charger Simple and convenient, just plug and go. Fully sealed low maintenance Gel batteries.
- Small Turning Radius Means great cleaning even in tight spaces.
- Safety Features Emergency stop button, power off removable key, horn button and hazard warning light and built in reversing alarm are just a few of the many safety features included.







Hazard light



Dosing controls




26

Control panel

### Vario, the machine that gives you what you want.

In many applications changing circumstances change specific needs, so with the Vario you can change the specification to suit your exact requirements. It's not only the working widths that can be changed; it's the full operating performance that is under the driver's complete control - cleaning speed, brush speed, water flow and chemical dosing, nothing left to chance.





Easy brush change

|  | Power              | Runtime                              | Recharge<br>Time              | Traction<br>Drive | Drive<br>Speed             | Cleaning<br>Speed | Climbing<br>Gradient |  |  |
|--|--------------------|--------------------------------------|-------------------------------|-------------------|----------------------------|-------------------|----------------------|--|--|
| 6 x 12V (24V) = 300Ah<br>8 x 12V (24V) = 400Ah<br>(Optional) |                    |                                      | 8-12hr                        | 600W              | 7km/h                      | 3.5km/h           | 11%                  |  |  |
| Vater<br>pacity  | Nuchem<br>Capacity | Water<br>Flow Rate                   | Nuchem<br>Mix                 | Gross W           | Gross Weight (full)        |                   | ıs (WxLxH)           |  |  |
| 20L  | Optional 5L        | 4L/min<br>3L/min<br>2L/min<br>1L/min | 25:1<br>50:1<br>75:1<br>100:1 |                   | 6x12V+620kg<br>8x12V+684kg |                   | 6x1425mm             |  |  |

# **NuTab** Dosing made simple just add water

### Selecting a cleaning additive can be confusing, never mind how to store, measure and dispense liquid cleaning additives.

NuTab is simple just pop in a tablet with each tank of water for effective cleaning with a fresh fragrance.

- Maintenance Cleaning Highly active in cleaning due to special surfactants and alkali solution.
- Cleans & Cares in one Step
   Antistatic and dirt-repellent
   protective film.
- Economic & Productive 1 NuTab per 20 litres of water. 90 NuTabs - 9 packs of 10 tablets.

# 20-Litres of water, 1 NuTab and... Super Glean Floors

# **Brushes** and Pad Drives

Careful selection of quality brushes and pads will ensure your Floorcare machine always operates at its best.



Polyscrub Brush General scrubbing duties suitable for most floor types.

Longlife Light Scrubbing Brush

Can provide extended cleaning life in

brushes. Suitable for light scrubbing

and polishing.

9

comparison to alternative light scrubbing

Flexi PadLoc Drive Board For 300rpm Machines

Flexi specification provides optimum stability

needed for 300rpm speed machines.

Flexi NuLoc2 Drive Board

Flexi specification provides optimum stability

needed for 300rpm speed machines.

NuLoc2 offers an alternative to PadLoc.

5



Nyloscrub / Shampoo Brush Suitable for when lighter scrubbing is required. Can be used for shampoo cleaning.

Nyloscrub Cylinder / Longlife Cylinder Brush

Replacement cylinder brushes for TT1535G

High Speed Spider PadLoc Drive Board

Spider design specification provides optimum

stability needed for 450rpm speed machines.

available in two material specifications.

6

10

14

Porcupine Pad Holder

when required.



Union Mix Polish Brush Ideal for polishing uses a well-proven mix of high quality bristles for optimum results.

Floortec Heavy Duty Scrubbing / Stripping Brush

comparison to alternative heavy duty scrubbing

Alternative to PadLoc that may be required when

using a rotary machine in certain circumstances.

brushes. Suitable for heavy duty scrubbing.

Can provide extended cleaning life in

7

1

15

Nuplex Pad

NuLoc2 Drive Board

Suitable for general use.







PadLoc Drive Board A simple, effective and easy to use system. Pads are located securely and perfectly centred every time. Suitable for general use.



High Speed Spider NuLoc2 Drive Board Spider design specification provides optimum stability needed for 450rpm speed machines. NuLoc2 offers an alternative to PadLoc.



**b** 14 16

NuShine Topline Speed Burnish Pad Burnishing pad for use with NuShine HNS1550 (500mm). Supplied as pack of 5.





Wire Scarifying Brush Suitable for scarifying a range of floor surfaces, typically used in preparation of concrete flooring.



Can be used as an alternative pad drive board

Sandotex Disc Drive Highly abrasive disc for use on rotary machine.



Low water, chemical free maintenance suitable

for a wide range of applications.

Carbotex Grinding Disc Carbon based discs provide high abrasive properties with long life.



Heavy Duty Scarifying Disc - Spirotex 6 Head Heavy duty scarifying board fitted with 6 wire Spirotex heads.

|         |                    |  |                                 |                                      | F   | Rotary  | Floor   | Clean   | ers     |                 |         |                    | TwinT   | ec                 |                    |         |         | Vario    | / Rid    | e-on    |         |
|---------|--------------------|--|---------------------------------|--------------------------------------|---|---------|---------|---------|---------|-----------------|---------|--------------------|---|--------------------|--------------------|---------|---------|----------|----------|---------|---------|
| Iype    | Image No.          | Description  | Brush / Pad Size mm             | Part Number                          | FMH1515 / HFM1015<br>HFM1515 / HFM1015<br>NR1500S | HFM1530 | HFM1545 | HFT1530 | HNS1550 | NLL332 / HLL332 | TT1535G | TT1840G / TTB1840G | HGB3045 / HBG 3045<br>TGB3045 / HT4045<br>TT4045G / TGB4045 | TT4055G / TGB4055T | TGB6055 / TGB6055T | TT6650G | TGB8572 | CR08055G | CR08072G | TRO650G | TTV678G |
|         | 1                  | Polyscrub Brush  | 370<br>400<br>450<br>550<br>650 | 606105<br>606203<br>606028<br>606021 | •   |         |         | •       |         | •               |         |                    | •   | •                  | •                  | •       | •x2     |          | •x2      |         |         |
|         | 2                  | Nyloscrub Brush  | 330<br>370<br>450<br>550<br>650 | 606554                               | •   |         |         | •       |         | •               |         |                    | •   | •                  | •                  | •       | •       | •        | •        |         |         |
|         | 3                  | 3 Union Mix Polish Brush   |                                 | 606104<br>606102<br>606202           | •   | •       | •       | •       |         | •               |         | •                  |   |                    |                    |         |         |          |          |         |         |
| SS.     | 4                  |  | 370<br>450<br>550<br>650<br>280 | 606306<br>606551<br>606555           | •   |         |         | •       |         |                 |         | •                  | •   | •                  | •                  | •       | •       | •        | •        |         |         |
| Brushes | 1                  | Octo Polyscrub Brush   |                                 | 606173<br>606152<br>606174           |   |         |         |         |         |                 |         |                    |   |                    |                    |         |         |          |          | •       | •       |
|         | 2                  | Octo Nyloscrub Brush   | 300<br>330                      | 606151<br>606172                     |   |         |         |         |         |                 |         |                    |   |                    |                    |         |         |          |          | •x2     | •x3     |
|         | 2                  |  | 300                             | 606253<br>606175<br>606153<br>606176 |   |         |         |         |         |                 |         |                    |   |                    |                    |         |         |          |          | •       | •       |
|         | 5                  | Octo Longlife Brush (red)  | 300<br>330                      | 606326<br>606327<br>606328           |   |         |         |         |         |                 |         |                    |   |                    |                    |         |         |          |          | •       | •       |
|         | 5                  | Longlife Light Scrubbing Brush (red)   | 450<br>550                      | 606303<br>606307<br>901050           | •   |         |         | •       |         |                 |         | •                  | •   | •                  | •                  |         | •       |          | •        |         |         |
|         | N/A<br>6<br>6<br>7 | Longlife High Lustre Polishing Brush (blue) (HFM / FMH / NR)<br>1535 Nyloscrub Cylinder Brush<br>1535 Floortec Cylinder Brush<br>Floortec Heavy Duty Scrubbing / Stripping Brush (black) |                                 | 606308<br>606225<br>606226<br>606305 | •   | •       |         | •       |         |                 | •       |                    |   |                    |                    |         |         |          |          |         |         |
| ъ       | 8                  | PadLoc Drive Board (black)   | 360<br>400<br>500               | 606400<br>606401<br>606403<br>606404 | •   |         |         | •       |         |                 |         | •                  | •   | •                  | •                  | •       | •       | •        | •        |         |         |
| PadLoc  | 8                  | Octo PadLoc Drive Board  | 280<br>300<br>330               | 606405<br>606406<br>606407<br>606411 |   | •       |         | •       |         |                 |         |                    |   |                    |                    |         |         |          |          | •       | •       |
|         | 10                 | High Speed Spider PadLoc Drive Board for 450 rpm   | 400                             | 606412                               |   |         | •       |         |         |                 |         |                    |   |                    |                    |         |         |          |          |         |         |
| NuLoc2  | 11                 | NuLoc2 Drive Board   | 400<br>500<br>600               | 900524<br>900525<br>900526<br>900717 | •   |         |         |         |         |                 |         | •                  | •   | •                  | •                  | •       | •       | •        | •        |         |         |
|         | 11<br>N/A          | Octo NuLoc2 Drive Board  | 300<br>330                      | 900718<br>900719<br>900720<br>606111 |   |         |         |         |         | •               |         |                    |   |                    |                    |         |         |          |          | •       | •       |
|         | 12<br>13           | High Speed Spider NuLoc2 Drive Board (HFM / FMH / NR)<br>Flexi NuLoc2 Drive Board for 300rpm (HFM / FMH / NR)  | <mark>400</mark><br>400         | 900527<br>900528                     | •   | •       | •       | •       |         | •               |         |                    |   |                    |                    |         |         |          |          |         |         |
|         | 17                 |  |                                 | 606207                               | •   |         |         |         |         |                 |         |                    |   |                    |                    |         |         |          |          |         |         |
| ecial   | 18<br>19           | Sandotex Disc Drive<br>Carbotex Grinding Disc  |                                 | 606209<br>606208                     | •   |         |         |         |         |                 |         |                    |   |                    |                    |         |         |          |          |         |         |
| ĝ       | 19<br>20           |  |                                 | 606211                               | •   |         |         |         |         |                 |         |                    |   |                    |                    |         |         |          |          |         |         |
| Nuplex  | 15                 | NuPlex Pads Starter Pack   | 430<br>500                      | 900967<br>900969<br>900971           | •   | •       | •       | •       |         |                 |         | •                  | •   | •                  | •                  |         |         | •        |          |         |         |
|         | 15                 |  | 430                             | 900975<br>900974<br>900973           | •   | •       | •       | •       |         |                 |         | •                  | •   | •                  | •                  |         |         | •        |          |         |         |
| ther    | 14<br>16           |  |                                 | 606700<br>901622                     | •   |         |         | •       | •       |                 |         |                    |   |                    |                    |         |         |          |          |         |         |
| 0       | 10                 |  | 500                             | 901022                               |   |         |         |         |         |                 |         |                    |   |                    |                    |         |         |          |          |         |         |

Guidance only - Each application should be assessed before selection of brush / pad. Supplied with standard machine Specification subject to change without prior notice.

30

# Accessories

### Using genuine Numatic accessories will ensure you achieve the best results from your FloorCare machine.

Each accessory is developed with professional cleaners in mind, good quality design makes all the difference when a task is repeated day after day.

## Hurricane and NuSpeed Accessories



HFT / FMH / HFM Solution Tank PN:606890





NR Solution Tank PN:606084



NR 10kg Weight For NR 1500S PN:606113 FMH / HFM 10kg Weight For FMH 1515 / HFM 1500S PN:606077



Dustrol Kit (Blue) PN:900834 NR Dustrol Kit (Grey) PN:606056

HFM / NR Dustrol Control Brush Ring (Also Standard With Dustrol Kits) PN:606079

## TwinTec / Vario Blade Sets





TT1535G Replacement Rubber Blade Set (4 pieces) PN:606057



TTV678G / TRO650G (1053mm) PN:900520

HGB3045 / HBG3045 / TGB3045 / HT4045 / TT4045G / TGB4045 / TT4055G / TGB4055 / TGB6055 / CR08055G / CR08072G / TTV678G / TR0650G Replacement Polyurethane Blade Set HGB3045 / HBG3045 / TGB3045 / HT4045 / TT4045G / TGB4045 / CRO8055G / CRO8072G / TTV678G (805mm) PN:900518 TT4055G / TGB4055 / TGB6055 / TGB8572 (944mm) PN:900519





NLL / HLL Solution Tank

PN:606101

NR Optional Spraytec Kit PN:606054 HFM / HNS Optional Spraytec Kit PN:606325













## TwinTec / Vario Accessories





All TT / TGB Machines Wander Floor Kit (32mm) (Except TT / TTB1840G) PN:607250

All TGB / TRO / TTV Machines Wander Floor Kit (38mm), TGB PN:606193, TRO / TTV PN:606182 (Except TT / TTB1840G)





TTV678G 38mm Emptying Hose Extension PN:606186



Emptying Hose Extension Kit PN:609100



CRO Spray Mop Mounting Kit PN:903182

TRO / TTV / CRO Caddy Kit (Red) CRO PN:902505 (shown ab TRO / TTV PN:902739

NuTab dosing tablets 90 x 20 Litre Bucket 9 x packs of 10 Tablets PN:903981



CRO Machines Wander Floor Kit (38mm), c/w fitting kit PN:903183



TTV678G Battery LED Front Light Kit PN:606170



TRO / TTV Replacement Seat Cover PN:604053



TTB1840G Battery & Charger Pack UK PN:606266 EUR PN:606267 CH PN:606268 USA PN:606269 SA PN:606270 AUS PN:606271

TTB1840G Charger Pack UK PN:606272 EUR PN:606273 CH PN:606274 USA PN:606275 SA PN:606276 AUS PN:606277 (Boxed) PN:606260



TwinTec / Vario Aluminium Floor Tool Wide Angle Adjustable Castor Plate Upgrade Kit PN:606319

Notes






### Numatic International Limited,

Chard, Somerset, TA20 2GB, UNITED KINGDOM

Tel: 01460 68600 Fax: 01460 68458

www.numatic.co.uk



13/17 rue du Valengelier, EAE la Tuilerie, 77500 Chelles, FRANCE

Tel: 01 64 72 61 61 Fax: 01 64 72 61 62

www.numatic.fr



### Numatic International

BeNeLux Distribution Numatic International BV Postbus 101 2400 AC Alphen aan den Rijn NEDERLAND

Tel: 0172 467 999 Fax: 0172 467 970

### www.numatic.nl



Numatic International GMBH

Fränkische Straße 15-19, 30455 Hannover DEUTSCHLAND

Tel: 05 11 98 42 16 0 Fax: 05 11 98 42 16 20

### www.numatic.de



### Numatic International Schweiz AG.

Sihlbruggstraße 142 6340 Baar, SCHWEIZ

Tel: 041 768 07 60 Fax: 041 768 07 69

www.numatic.ch



### Numatic International

Centro de Negócios da Maia Rua Albino José Domingues n.º 581 4470 - 034 Maia PORTUGAL

Tel: 351 220 047 700

### www.numatic.pt



(Pty.) Ltd. 16th & Pharmaceutical Roads,

Midrand, Gauteng, S.A. 1685.

Tel: 0861 686 284 Fax: 0861 686 329

www.numatic.co.za



Specification subject to change without prior notice. 901450/0817 ©Numatic International Limited 2017